1-877-903-7246



www.trenchdrainsupply.com

Number

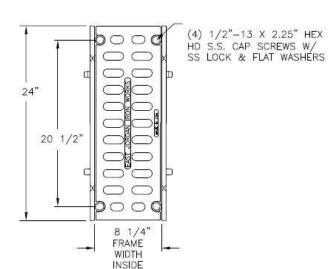
6951M2-Bolted

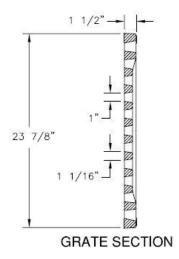
Series

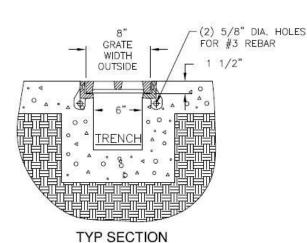
6950 Series

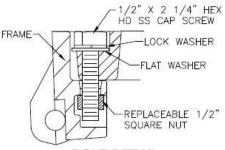
Trench Drain Frame and Grate Bolted Heavy Duty

6950 6951 Assembly









BOLT DETAIL

CAUTION: CHECK TRENCH RAIL AND GRATE BEFORE FINALIZING INSTALLATION. BE CAUTIOUS IN LINING UP ADJACENT ASSEMBLIES

CAUTION: DO NOT DISASSEMBLE BOLTED GRATES AND CHECK <u>FRAME WIDTH INSIDE</u> BEFORE SETTING SECTIONS IN CONCRETE.

Specification

Manufacturer





Grate Material: Gray Iron (CL35)

Design Load: Heavy Duty

Coating: Undipped

Open Area: 46 SQ IN

Certification: ASTM A48

Country of Origin: USA

DISCLAIMER - The customer and the customer are architects, engineers, consultants, and other professionals are completely responsible for the selection installation and maintenance of any product purchased from Trench Drain Supply and/or its manufacturers. TRENCH DRAIN SUPPLY MAKES NO WARRANTY, EXPRESS OR IMPLIED, AS TO THE SUITABILITY, DESIGN, MERCHANTIBILITY, OR FITNESS OF THE PRODUCT FOR CUSTOMERS APPLICATION. The drawing and information provided remain the property and copyright of the manufacturer listed. The manufacturer reserves the right to modify specification without notice.